UNITED STATES SECURITIES AND EXCHANGE COMMISSION

Washington, D.C. 20549

FORM 8-K

CURRENT REPORT Pursuant to Section 13 or 15(d) of The Securities Exchange Act of 1934

Date of Report (Date of earliest event reported): April 14, 2023

Aclaris Therapeutics, Inc.

(Exact name of registrant as specified in its charter)

<u>Delaware</u> (State or other jurisdiction of incorporation)

001-37581 (Commission File Number)

46-0571712 (IRS Employer Identification No.)

640 Lee Road, Suite 200 Wayne, PA 19087 (Address of principal executive offices, including zip code)

(484) 324-7933

(Registrant's telephone number, including area code)

N/A (Former name or former address, if changed since last report)

☐ Pre-commencement communications pursuant to Rule 14d-2(b) under						
Pre-commencement communications pursuant to Rule 13e-4(c) under the Exchange Act (17 CFR 240.13e-4(c))						
Securities registered pursuant to Section 12(b) of the Act:						
	Trading Symbol(s)	Name of Each Exchange on which Registered				
Title of Each Class:	rrading Symbol(s)					

Indicate by check mark whether the registrant is an emerging growth company as defined in Rule 405 of the Securities Act of 1933 (§230.405 of this chapter) or Rule 12b-2 of the Securities Exchange Act of 1934 (§240.12b-2 of this chapter).

Emerging growth company \Box

If an emerging growth company, indicate by check mark if the registrant has elected not to use the extended transition period for complying with any new or revised financial accounting standards provided pursuant to Section 13(a) of the Exchange Act. \Box

Item 7.01 Regulation FD Disclosure.

On April 14, 2023, Aclaris Therapeutics, Inc. (the "Registrant") updated its company overview presentation, a copy of which is furnished as Exhibit 99.1 to this Current Report on Form 8-K.

In accordance with General Instruction B.2. of Form 8-K, the information in this Item 7.01 and Exhibit 99.1 hereto shall not be deemed "filed" for purposes of Section 18 of the Exchange Act, or otherwise subject to the liability of that section, nor shall it be deemed incorporated by reference in any of the Registrant's filings under the Securities Act or the Exchange Act, whether made before or after the date hereof, regardless of any incorporation language in such a filing, except as expressly set forth by specific reference in such a filing.

Item 9.01 Financial Statements and Exhibits.

(d) Exhibits

Exhibit Number	Exhibit Description
99.1	Company Presentation.
104	The cover page from Aclaris Therapeutics, Inc.'s Form 8-K filed on April 14, 2023, formatted in Inline XBRL.

SIGNATURES

Pursuant to the requirements of the Securities Exchange Act of 1934, the registrant has duly caused this report to be signed on its behalf by the undersigned hereunto duly authorized.

ACLARIS THERAPEUTICS, INC.

Date: April 14, 2023

By: /s/ Douglas Manion
Douglas Manion
Chief Executive Officer and President

EMPOWERING PATIENTS THROUGH KINOME INNOVATION

Corporate Overview

April 2023







Cautionary Note Regarding Forward-Looking Statements

Any statements contained in this presentation that do not describe historical facts may constitute forward-looking statements as that term is defined in the Private Securities Litigation Reform Act of 1995. These statements may be identified by words such as "believe," "expect," "intend," "may," "plan," "potential," "will," and similar expressions, and are based on Aclaris' current beliefs and expectations. These forward-looking statements include expectations regarding the development of Aclaris' drug candidates, including the timing of its clinical trials, availability of data from those trials, and regulatory filings, identification of novel development candidates through Aclaris' KINect discovery engine, and its belief that its existing cash, cash equivalents and marketable securities will be sufficient to fund its operations through the end of 2025. These statements involve risks and uncertainties that could cause actual results to differ materially from those reflected in such statements. Risks and uncertainties that may cause actual results to differ materially include uncertainties inherent in the conduct of clinical trials, Aclaris' reliance on third parties over which it may not always have full control, Aclaris' ability to enter into strategic partnerships on commercially reasonable terms, the uncertainty regarding the macroeconomic environment and the COVID-19 pandemic and other risks and uncertainties that are described in the Risk Factors section of Aclaris' Annual Report on Form 10-K for the year ended December 31, 2022, and other filings Aclaris makes with the U.S. Securities and Exchange Commission from time to time. These documents are available under the "SEC Filings" page of the "Investors" section of Aclaris' website at www.aclaristx.com. Any forward-looking statements speak only as of the date of this presentation and are based on information available to Aclaris as of the date of this presentation, and Aclaris assumes no obligation to, and does not intend to, update any forward-looking statements, whether as a result of new information, future events or otherwise.

This presentation also contains estimates and other statistical data made by independent parties and by us relating to market size and other data about our industry. These data involve a number of assumptions and limitations, and you are cautioned not to give undue weight to such estimates. In addition, projections, assumptions and estimates of our future performance and the future performance of the markets in which we operate are necessarily subject to a high degree of uncertainty and risk.





Biotechnology Company Focused on the Kinome People + Platform + Pipeline

Leadership

Scientific Discovery led by World Class Kinase Expertise

 Kinome experts skilled at developing novel kinase targeted medicines

Proven Operational and Clinical Development Leadership Team in Place

KINect® Platform

Proprietary Kinase Discovery Engine

- · Versatile discovery platform
- Fully integrated discovery and development team
- Advancing small molecule drug candidates designed to parallel or exceed efficacy of high-value biologics

Innovative pipeline (investigational drug candidates)

Zunsemetinib (ATI-450) - MK2i

 Oral anti-TNFα, anti-IL17, anti-IL1, anti-IL6

ATI-1777 - Topical "Soft" JAK1/3i

· Tissue specific therapy

ATI-2138 - ITK/JAK3i

 Oral dual inhibitor of T cell and cytokine receptors

Development of Small Molecule Therapeutics for Immuno-inflammatory Diseases

Note: KINect® is the registered trademark of Aclaris Therapeutics, Inc.

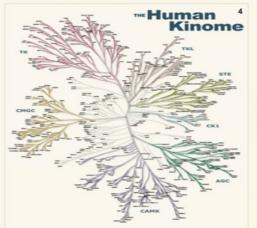




The Kinase Opportunity Unlocking the Potential of the Kinome

Medically Important and Productive Target Class Oncology Non-Oncology Bosulif IBRANCE IRESSA RINVOQT XELJANZ 5 ICLUSIG Opzelura olumiant. Zydelig Jakafi 0 Jyseleca[∗] Tykerb* CIBINGO SOTYKTU.

Most Members of the Kinome Remain Unexplored



518 Members >90% of the Huma Kinome remains undrugged5

>70 Marketed Drugs¹~\$48B^{2,3}

Annual Sales of Kinase Drugs

Creating New Medicines Targeting Previously Inaccessible Kinome Targets

Note: All trademarks are the property of their respective owners.

1. GoodRx. Accessed January 4, 2023. https://www.goodrx.com 1. GoodRx. Accessed January 4, 2023. https://www.goodrx.com/kinase-inhibitors; 2. Data on file; 3. Oprea TI, et al. Unexplored opportunities in the druggable human genome. Nature Rev Drug Dis Poster Jan. 2017; 4. Manning G, et al. Science. 2002;298(5600):1912-1934; 5. Oprea TI, et al. Nat Rev Drug Discov. 2018;17(5):317-332.





Precision Immunology with the KINect Platform Demonstrated Success in Reversible and Covalent MOA

MK2 Inhibitors

- Zunsemetinib (ATI-450), ATI-2231: Oral anti-TNF, anti-IL17, anti-IL1, and anti-IL6
- Novel approach for a difficult to target kinase
- Broad potential in several immunoinflammatory diseases

Unique kinase complex inhibitor

Tissue Restricted JAK Inhibitors

- ATI-1777: Skin specific (Soft) topical JAK1/3
- Oral Gut-biased JAK inhibitors
- Goal: Comparable clinical efficacy with improved safety profile

Tailoring physico-chemical and potency properties

Covalent ITK Inhibitors

ATI-2138: ITK/JAK3
 Oral T cell kinase inhibitor for autoimmune diseases

Covalent inhibition for difficult-to-target kinase

Small Molecule Therapeutics Targeting Multi-billion Dollar Immunology and Inflammation Markets

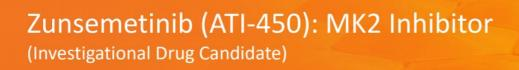




Drug Development Pipeline

Drug Candidate / Program	Target	Route of Administration	Indication	Development Phase	Topline Da
		Immuno-Inflamr	natory Diseases		
Zunsemetinib (ATI-450)	MK2 inhibitor Oral	Oral	Rheumatoid arthritis (moderate to severe)	Phase 2b	H2 2023
			Hidradenitis suppurativa (moderate to severe)	Phase 2a	Topline Announced March 2023
			Psoriatic arthritis (moderate to severe)	Phase 2a	YE 2023
ATI-1777	"Soft" JAK 1/3 inhibitor	Topical	Atopic dermatitis (moderate to severe)	Phase 2b	Mid 2023
ATI-2138	ITK/JAK3 inhibitor	Oral	T cell-mediated autoimmune diseases	Phase 1 Multiple Ascending Dose	H2 2023
Gut-Biased Program	JAK inhibitor	Oral	Inflammatory bowel disease	Discovery	
		Onco	ology		1
ATI-2231	MK2 inhibitor O	Oral	Metastatic breast cancer	Preclinical	
		Olal	Pancreatic cancer		







Convight 2023 Adaris Theraneutics Inc. All rights reserved

Evolution in Understanding of a Well-Known Path

The Path From p38α to MK2

$p38\alpha$ was initially targeted for suppressing TNF $\!\alpha$ and other pro-inflammatory cytokines



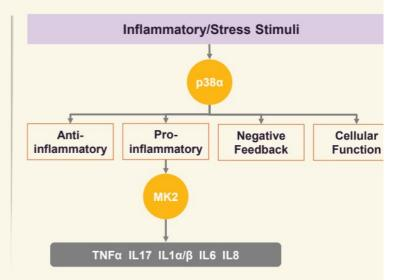
Global p38α inhibitors have exhibited toxicity and/or lack of sustained efficacy "tachyphylaxis" in RA and IBD



p38α phosphorylates over 60 substrates — yet MK2 drives the pro-inflammatory node of this pathway



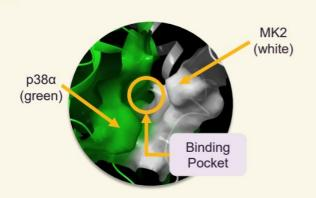
MK2 has been a high priority therapeutic target since 1999 but has proven very difficult to drug



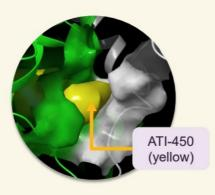
Note: Wang C, et al. J Exp Med. 2018;215(5):1315-1325; Cheung P, et al. EMBO J. 2003;22(21):5793-5805; Muniyappa H, et al. Cell Signal. 2008;20(4):675–683; Ma W, et al. J Biol Chem. 2001;276(17):13664-13674.



Novel Mechanism: Locking MK2 in an Inactive State



Crystal structure of the p38α/MK2 complex



Zunsemetinib (yellow) docked in the pocket

- In the nucleus, inactive MK2 and p38α dock in ε high affinity complex tha generates a binding pocket formed by juxtaposed walls of both proteins
- Zunsemetinib binds to both walls of the pocket, stabilizing the complex and preventing MK2 activation

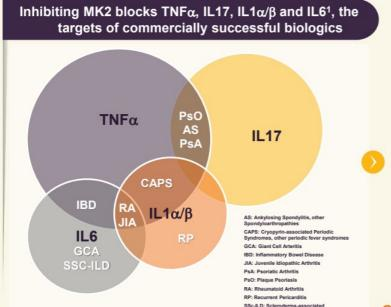
Zunsemetinib locks MK2 in a catalytically inactive state – a unique MOA

Note: Wang C, et al. J Exp Med. 2018;215(5):1315-1325.





Zunsemetinib: Investigational Small Molecule, Oral MK2 Inhibitor Designed to Block the Targets of Broadly-Used Biologics





MK2 drives pro-inflammatory cytokine expression



By inhibiting multiple cytokines, zunsemetinib may be a potential treatment for multiple diseases



Potential alternative to injectable, anti-cytokine biologics and JAK inhibitors for immuno-inflammatory diseases

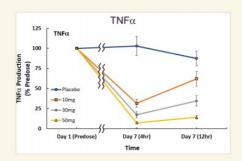
Global immunology market valued at >\$97B in 20212


1. Data on file; 2. Fortune Business Insights. Accessed January 4, 2023. https://www.fortunebusinessinsights.com/industry-reports/immunology-market-100657;

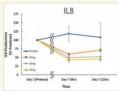


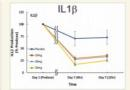
Zunsemetinib Demonstrated Strong Inhibition Across Key Cytokines

Zunsemetinib dosed orally BID for 7 days in healthy subjects at doses of 10, 30 or 50 mg in Phase 1

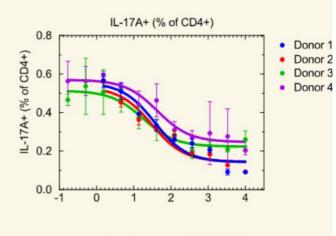









hPBMC treated with antiCD3/28 for 72 hr in-vitro



Log [zunsemetinib] (nM)

Note: Data on file







Zunsemetinib Phase 2a Trial in Rheumatoid Arthritis Summary of Clinical Data

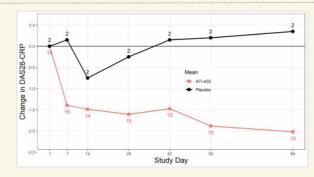
Potent and Durable Clinical Efficacy with 50mg Main Objectives of POC Study were addressed

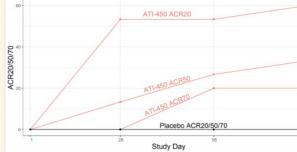
Potent and durable clinical efficacy with 50mg BID:

Zunsemetinib was generally well tolerated

- DAS-28-CRP reduction persisted
- ACR effect comparable to other mechanisms
- hsCRP reduction maintained

Summary of Efficacy Endpoints







Phase 2 Clinical Development: Zunsemetinib



Hidradenitis Suppurativa 12-week phase 2a randomized trial

Trial size: 95 subjects

Dose arms: Randomized 1:1 to Zunsemetinib 50 mg BID and placebo

> Entry criteria: Moderate-severe HS

Topline Data Announced: March 2023

Rheumatoid Arthritis 12-week phase 2b randomized trial

Trial size: 240 subjects

Dose arms: Randomized 1:1:1 to Zunsemetinib 50 mg BID, 20 mg BID and placebo

Entry criteria: Moderate-severe RA on methotrexate

Expected Topline Data: 2H 2023

Psoriatic Arthritis 12-week phase 2a randomized trial

Trial size: 70 subjects

Dose arms: Randomized 1:1 to Zunsemetinib 50 mg BID and placebo

Entry criteria: Moderate-severe PsA unresponsive to ≥ 1 nonbiologic DMARD

Expected Topline Data: YE 2023





Hidradenitis Suppurativa Phase 2a Preliminary Topline Data Summary

- Preliminary topline data announced in March 2023
 - ✓ Zunsemetinib in HS did not meet any primary or secondary efficacy endpoints
 - ✓ PD profile of zunsemetinib in trial demonstrated activity generally consistent to that observed prior studies of zunsemetinib
 - In a subset of patients, ex vivo stimulated cytokines demonstrated knock-down consistent with pr RA trial at both Day 1 and Day 85 demonstrating no tachyphylaxis
 - Although endogenous cytokines in HS patients were, as expected, not significantly elevated relat to healthy donors, zunsemetinib reduced levels to near those of healthy donors
 - ✓ Safety profile of zunsemetinib bolstered
 - · No serious adverse events, no serious or opportunistic infections, no end organ toxicity
 - Discontinuations due to adverse events were largely associated with lack of clinical efficacy
 - ✓ CPK elevations were relatively balanced (15 patients on zunsemetinib vs. 11 on placebo)
 - CPK elevations were either minor or generally transient in nature and resolved on continued treatment
 - None were accompanied by any related signs or symptoms (i.e.: muscle weakness, cardiac)
- Company expects to discuss more detailed trial results and learnings during upcoming corpora
 update call in May

ATI-1777 (Topical "Soft" JAK Inhibitor) (Investigational Drug Candidate)



Convight 2023 Adaris Theraneutics Inc. All rights reserved

Aiming to Develop an Effective and Safe Therapy for Atopic Dermatitis

Atopic dermatitis (AD) is a chronic, pruritic inflammatory skin condition¹

- The U.S. prevalence of AD is reported to be 11.3–12.7% in children and 6.9–7.6% in adults²
- Market projected to be \$8-12 billion at peak (moderate to severe AD)³
- Systemic and topical JAK inhibition has demonstrated promising results in AD clinical trials⁴

Goal

- Comparable efficacy to other topical JAKs but a "soft" drug to minimize the potential for systemic toxicities
- JAK1/3 selective to minimize JAK2 mediated hematopoietic effects
- Patients with moderate to severe AD
- Deliver in a patientfriendly formulation

ATI-1777 (investigational compound)

- First-in-human Phase 2a trial in subjects with moderate to severe AD completed
- 4-week trial in subjects with moderate to severe AD completed with primary endpoint of % change from baseline in mEASI
- Phase 2b dose ranging study underway



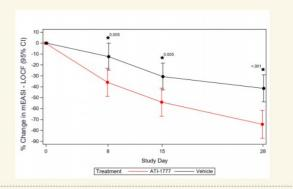
^{1.} Medscape. Accessed January 7, 2023. https://emedicine.medscape.com/article/1049085-overview. 2. Silverberg J. Dermatol Clin. 2017; Jul; 35(3):283-289; 3. Auster M, et al. Something Big Is Ge Bigger [research note]. Credit Suisse Equity Research; 2019; 4. Shreberk-Hassidim R, et al. J Am Acad Dermatol. 2017; Apr; 76(4):745-753.

Positive Data Demonstrated in ATI-1777 Phase 2 Study in Atopic Dermatitis

Phase 2a Trial Highlights

- ATI-1777 achieved statistically significant result in the primary efficacy endpoint at week 4
- Positive trends were observed in secondary endpoints including improvement of itch, percent of mEASI-50 responders, IGA responder analysis and reduction in BSA impacted by disease
- ATI-1777 was generally well tolerated

Primary Efficacy Endpoint: % Change in mEASI – LOCF (FAS)



Secondary Efficacy Endpoint: mEASI50/75/90 at Day 28 (FAS) 100

80 60 40 20 0 mEASI50 mEASI75 mEASI90

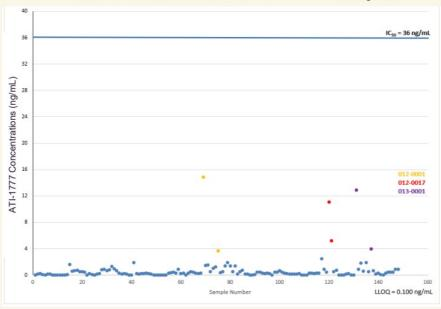
■ ATI-1777 ■ Vehi

aclaris

Note: (FAS): Full Analysis Set

Low Plasma Levels of ATI-1777 Following Topical Application





- All concentrations < ½ IC₅₀ (IC₅₀ = 36 ng/mL for JAK1/3)
- >86% of samples tested following ATI-1777 administration exhibited blood levels below the detectable level
- Average concentration in subjects receiving ATI-1777 solution was never >5% the IC₅₀
- Only 3 subjects (6 out of 148 total samples) with concentrations > 1/10th the IC₅₀



© Copyright 2023 Aclaris Therapeutics, Inc. All rights reserved

Note: Data on file

ATI-1777 Status





Positive Proof of Concept First in Human Study

- · Moderate to Severe Atopic Dermatitis
 - ✓ Traditionally the domain of systemic therapy
- · Rapid and continuing improvement over 4 weeks
- · PK supports lack of systemic drug penetration
- · Generally, well tolerated



Potential Positioning in Moderate to Severe Atopic Dermatitis

- Monotherapy
- Combination therapy with biologics to potentially drive improved efficacy¹



Licensing Agreement with Pediatrix Therapeutics for Greater China



Phase 2b Data Upcoming in Atopic Dermatitis (Expected Mid-Year 2023)

1. Reich, Teixeira, Bruin-Weller, Bieber, Lancet 397, Issue 10290, P2169-2181, June 5, 2021







Convight 2023 Adaris Theraneutics Inc. All rights reserved



ATI-2138: Covalent ITK/JAK3 Inhibitor with Potential for Ulcerative Colitis and other T Cell-Mediated Diseases

Background



- ATI-2138 covalently blocks ITK/JAK3¹
 - ✓ Potential for synergistic efficacy
 - ITK required for T cell receptor (TCR) signaling
 - JAK3 required for IL2Rγ common cytokines (IL-2/4/7/9/15/21)
- · JAK3 is the only JAK that is inhibited
- Tissue restricted expression could enhance safety
- ATI-2138 is selective for T cell signaling^{2,3}
- ATI-2138 has the potential to treat T cell-mediated autoimmune diseases^{4,5}

Status



- Phase 1 Single Ascending Dose Study successfully completed
- · Phase 1 Multiple Ascending Dose Study initiated
- Phase 2a Proof of Concept study in Ulcerative Coliti under development

1. Data on file; 2. Graham RM. Cleve Clin J Med. 1994;61(4):308-313; 3. Siliciano JD, et al. Proc Natl Acad Sci U S A. 1992;89(23):11194—11198; 4. Robinson MF, et al. [published online ahead of print, 2020 May 18]. Arthritis Rheumatol. 2020; 5. Russell SM, et al. Science. 1995;270(5237):797-800



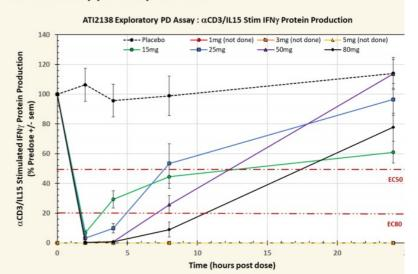


Simultaneous Stimulation of the ITK and JAK3 Pathways was Dose-Dependently Inhibited by ATI-2138

Phase 1 SAD Trial Highlights

- · Safety Profile
 - ATI-2138 was generally well tolerated at all doses tested in the trial up to 80mg single dose
- PK
 - The PK data demonstrated dosedependent exposure
 - ✓ Terminal half-life ranged from 1.5 – 2.5 hours
- PD
 - Dose-dependent inhibition of both ITK and JAK3 exploratory PD biomarkers was observed

Assesses modulation of both ITK and JAK3 via α CD3/IL-15-induced IFN γ protein production



Pharmacodynamic Dual Stimulation Assay

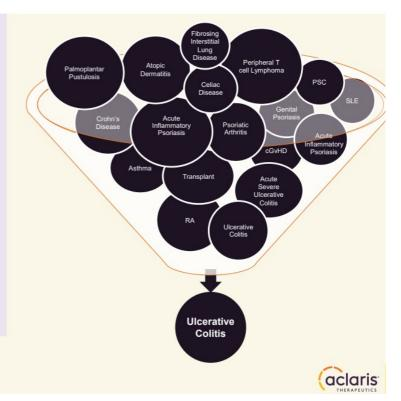




Wide Array of Disease Targets for ATI-2138

Ulcerative Colitis Selected as First Indication for Proof of Concept

- Genetic linkage of the ITK locus to a murine model of disease¹
- Elevated expression of ITK in colonic mucosa of UC patients¹
- Similar T cell signaling of pathway of cyclosplorine, a successful treatment for US that bears significant toxicity risks
- Continued need for new treatment approaches in UC, with increasing incidence and prevalence expected in the future²



1. Gastroenterology 2021; 161:1270-87; 2. Lancet GI&Hep, 2020. 5(1)17-30.





Convight 2023 Adaris Theraneutics Inc. All rights reserved

Empowering Patients Through Kinome Innovation



Executive Team

Proven track record of R&D, business development and scientific leadership in immuno-inflammatory diseases



Intellectual Property

Global IP estate



KINect Technology Platform

Proprietary discovery engine enables targeted design of novel drug candidates



Pipeline

Multiple therapeutic programs ranging from discovery to clinical development



Financial Strength

Ended Q4 2022 with \$230M of cash, cash equivalents and marketable securities and cash runway expected through end of 2025



Commitment to Patients

Focus on addressing the needs c patients with immuno-inflammato diseases who lack satisfactory treatment options



Experienced Leadership Team



Douglas Manion Chief Executive Officer

Over 25 years Pharmaceutical Industry Experience

Former EVP of R&D at Arena Pharmaceuticals

Former CEO of Kleo Pharmaceuticals

Former R&D leadership roles at BMS, GSK and DuPont Pharmaceuticals



Joseph Monahan Chief Scientific Officer

Over 35 years pharmaceutical research experience

Lead Founder and Former CSO of Confluence Life Sciences

Former Pfizer Leader of Global Kinase Team

> 100 publications and patents (>30 total on kinases)



Matthew Rothman General Counsel

Over a decade of legal leadership experience

Former corporate and securities group associate at Dechert LLP



Gail Cawkwell Chief Medical Officer

Pediatric rheumatologist and epidemiologist with over 20 years of pharmaceutical development and medical affairs experience

Former SVP of Medical Affairs and Safety at Intercept Pharmaceuticals

Former leadership roles at Pfizer and other pharmaceutical companies



Kevin Balthaser Chief Financial Officer

Over 13 years of financial leadership including 10 years in the pharmaceutical industry

Former accounting and finance roles at Lannett Company, Inc. and Pricewaterhouse Coopers, LLP.

> Certified Public Accountant



James Loerop Chief Business Officer

Over 30 years of lar pharma and biotec business developme experience

Former EVP of BD a Strategic Planning Anika Therapeutic

> Former Business Development leadership roles a Alexion, GSK and Stifel Laboratories





Drug Development Pipeline

Drug Candidate / Program	Target	Route of Administration	Indication	Partner	Developme Phase			
Immuno-Inflammatory Diseases								
Zunsemetinib (ATI-450)	MK2 inhibitor	Oral	Rheumatoid arthritis (moderate to severe)		Phase 2b			
			Hidradenitis suppurativa (moderate to severe)		Phase 2a			
			Psoriatic arthritis (moderate to severe)		Phase 2a			
ATI-1777	"Soft" JAK 1/3 inhibitor	Topical	Atopic dermatitis (moderate to severe)	Pediatrix Titles	Phase 2b			
ATI-2138	ITK/JAK3 inhibitor	Oral	T cell-mediated autoimmune diseases		Phase 1			
Gut-Biased Program	JAK inhibitor	Oral	Inflammatory bowel disease		Discovery			
Oncology								
ATI-2231	MK2 inhibitor	Oral	Metastatic breast cancer Pancreatic cancer		Preclinical			

Note 1: In November 2022, Aclaris Therapeutics and Pediatrix Therapeutics Announced a License Agreement for ATI-1777 in Greater China 2: All trademarks are the property of their respective owners.





2023 Expected Data Readouts

