
EMPOWERING PATIENTS THROUGH KINOME INNOVATION

ATI-2138: An
Investigational Novel
Covalent ITK-JAK3
Inhibitor for T-Cell
Mediated Diseases

18 Sep 2023





Cautionary Note Regarding Forward-Looking Statements

Any statements contained in this presentation that do not describe historical facts may constitute forward-looking statements as that term is defined in the Private Securities Litigation Reform Act of 1995. These statements may be identified by words such as "believe," "expect," "may," "plan," "potential," "will," and similar expressions, and are based on Aclaris' current beliefs and expectations. These forward-looking statements include expectations regarding Aclaris' development of its drug candidates, including the timing of its clinical trials. These statements involve risks and uncertainties that could cause actual results to differ materially from those reflected in such statements. Risks and uncertainties that may cause actual results to differ materially include uncertainties inherent in the conduct of clinical trials, Aclaris' reliance on third parties over which it may not always have full control, Aclaris' ability to enter into strategic partnerships on commercially reasonable terms, the uncertainty regarding the macroeconomic environment, and other risks and uncertainties that are described in the Risk Factors section of Aclaris' Annual Report on Form 10-K for the year ended December 31, 2022 and other fillings Aclaris makes with the U.S. Securities and Exchange Commission from time to time. These documents are available under the "SEC Fillings" page of the "Investors" section of Aclaris' website at http://www.aclaristx.com. Any forward-looking statements speak only as of the date of this presentation and are based on information available to Aclaris as of the date of this presentation, and Aclaris assumes no obligation to, and does not intend to, update any forward-looking statements, whether as a result of new information, future events or otherwise.

This presentation also contains estimates and other statistical data made by independent parties and by us relating to market size and other data about our industry. These data involve a number of assumptions and limitations, and you are cautioned not to give undue weight to such estimates. In addition, projections, assumptions and estimates of our future performance and the future performance of the markets in which we operate are necessarily subject to a high degree of uncertainty and risk.

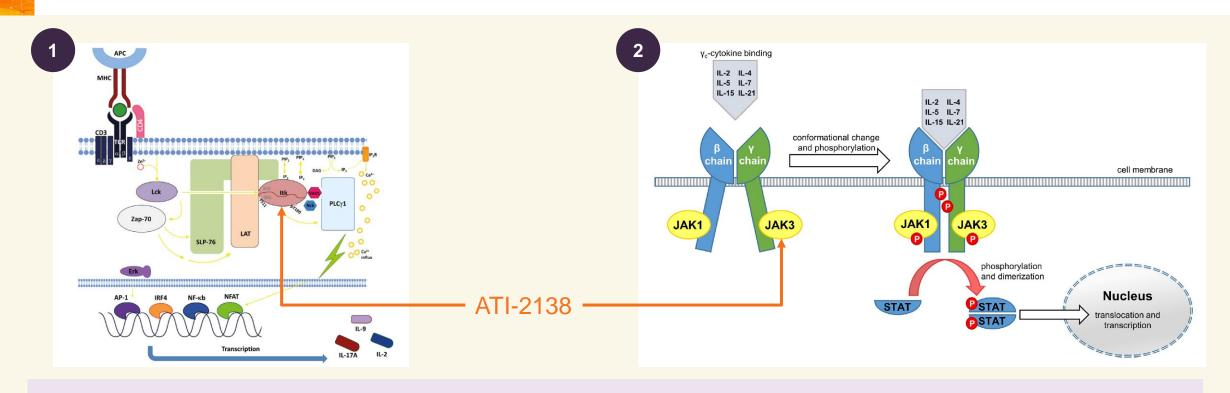
ATI-2138: Combined IL-2-Inducible Tyrosine Kinase (ITK) & JAK3 Inhibitor for Autoimmune Disease

- ATI-2138 is an oral compound which interrupts T cell receptor (TCR) signaling by inhibiting ITK and JAK3 signaling of common γ chain cytokines in lymphocytes (including IL-2 & IL-15)
- ATI-2138 potently and selectively inhibits ITK and JAK3 (with some activity at TXK)
- ATI-2138 has demonstrated the prevention of inflammation in animal models of colitis and arthritis
- Safety, pharmacology and toxicology studies have been completed and support further development
- Phase 1 SAD and MAD studies in healthy volunteers have been completed
 - ✓ ATI-2138 was generally well tolerated and no serious adverse events were reported
 - ✓ PK was dose proportional with adequate exposure to block ITK and JAK3 in PD biomarker assays
- Aclaris is evaluating ATI-2138 for the potential treatment of a number of T cell-mediated autoimmune diseases
- A Phase 2a ulcerative colitis trial is in protocol development and operational preparations are under way

The unique pharmacological profile of ATI-2138 provides opportunity for differentiation



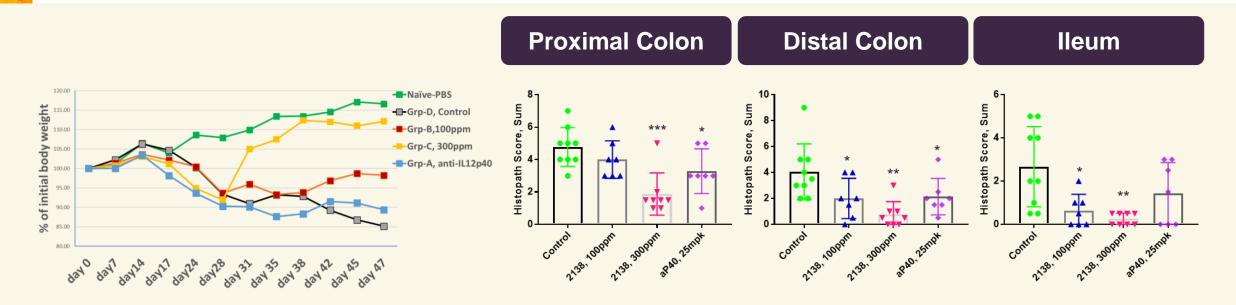
ATI-2138 is a Combined Covalent IL-2-Inducible Tyrosine Kinase (ITK) & JAK3 Inhibitor for Autoimmune Disease



- ATI-2138 is an investigational oral compound which interrupts T cell receptor (TCR) signaling by inhibiting ITK and JAK3 signaling of common γ chain cytokines in lymphocytes (including IL-2 & IL-15) and is designed to reduce T cell differentiation, proliferation and cytokine production
- ATI-2138 is differentiated from other kinase inhibitors as it is highly potent for both ITK and JAK3 (IC50: 0.2nM ITK; 0.5nM JAK3)³
- Aclaris is evaluating ATI-2138 for the potential treatment of a number of T cell mediated autoimmune diseases including ulcerative colitis

^{1.} Lechner KS, Neurath MF, Weigmann B. Role of the IL-2 inducible tyrosine kinase ITK and its inhibitors in disease pathogenesis. J Mol Med (Berl). 2020 98(10):1385-1395; 2. Forster M, Gehringer M, Laufer SA. Recent advances in JAK3 inhibition: Isoform selectivity by covalent cysteine targeting. Bioorg Med Chem Lett. 2017 15;27(18):4229-4237.; 3. Study Report SR03001

ATI-2138 Dose-Dependently Inhibited Inflammation in the Mouse T Cell Transfer Model of Inflammatory Bowel Disease



ATI-2138 inhibited colitis in the mouse T cell transfer model^{1,2,3} ATI-2138 dose-dependently decreased inflammation in proximal and distal colon, and ileum

Greater effect than anti-IL12 (P40) that significantly decreased inflammation in the proximal and distal colon

1. Study report SR03048; 2. CD4+CD45RB high naïve T cells injected to SCID mice; 3. *p<0.05, **p<0.01, ***p<0.001, vs Control group



ATI-2138 Phase 1 Multiple Ascending Dose Study Design

N = 60

5 Cohorts

2 Weeks of Treatment

8 Active and 2 Placebo Subjects per Arm

Eligibility

- Healthy subjects age ranging between 18 and 55 years of age, inclusive at screening
- Minimum weight of 50 kg
- Body mass index of 18 to 32 kg/m2, inclusive

Cohort	No. Subjects	Dose
1	10	5 mg BID
2	10	15 mg BID
3a	10	30 mg QD ¹
3b	10	10 mg TID ¹
4	10	25 mg BID
5	10	40 mg BID

Objectives

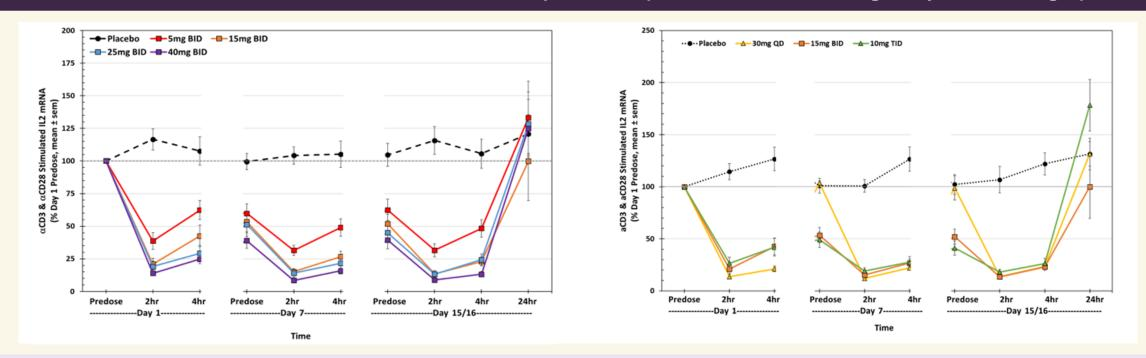
- Primary
 - ✓ To assess the safety and tolerability of ATI-2138 following multiple oral doses of ATI-2138 in healthy participants
- Secondary
 - ✓ To explore the pharmacokinetic (PK) profile of ATI-2138 following multiple oral doses of ATI-2138 in healthy participants
- Exploratory
 - To explore the pharmacodynamic (PD) response to ATI-2138 following multiple oral doses of ATI-2138 in healthy participants



^{1.} Not part of dose escalation

Dose-dependent Inhibition of Both ITK and JAK3 Exploratory PD Biomarkers was Observed in MAD Study

Anti-CD3 & anti-CD28 Stimulated IL-2 mRNA Expression (BID Cohorts left; 30mg Daily Cohorts right)

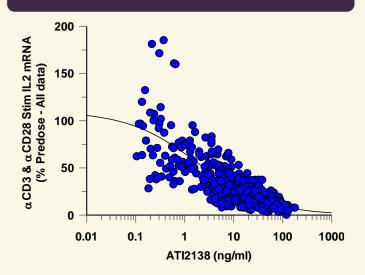


- Pharmacodynamic biomarkers Ex-vivo stimulation of whole blood taken from subjects before and after administration of ATI-2138
- Stimulation with anti-CD3 and anti-CD28 (readout IL-2 mRNA; T-cell activation) shown above, IL-15 (readout IFN_γ; JAK1/3 activation) not shown, and dual stimulation (readout IFN_γ; T-cell and cytokine stimulation) not shown
- ATI-2138 showed dose and time dependent inhibition of all stimulation conditions
- ATI-2138 30-80mg daily doses inhibited biomarker readouts by ~50-90% across the dosing intervals



High Potency of ATI-2138 for ITK and JAK3 Observed in Preclinical Studies is Maintained in the SAD/MAD Clinical Study

α CD3 & α CD28 stim IL-2 mRNA

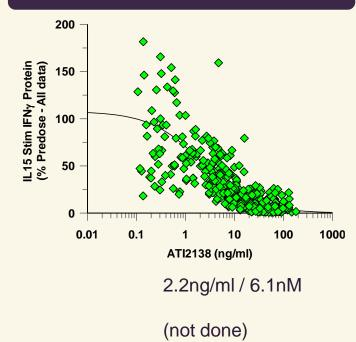


MAD EC_{50} : 1.9ng/ml / 5.3nM

SAD EC₅₀: 5.5ng/ml / 15.2nM

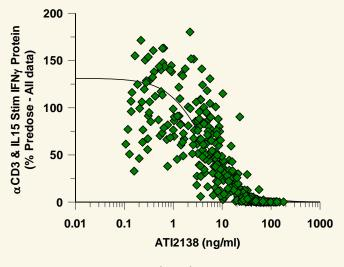
Preclinical IC₅₀*: 7.7ng/ml / 21.3nM

IL15 stim IFNγ protein



2.9ng/ml / 8.0nM

α CD3 & IL15 stim IFN γ protein



4.1ng/ml / 11.4nM

2.6ng/ml / 7.3nM

3.6ng/ml / 10.1nM

- Exposure response data in Phase 1 SAD and MAD clinical studies
- ATI-2138 potency comparison to preclinical cell assay data
- No significant change when comparing Day 1, 7 & 15 EC₅₀ values

⁽aclaris

ATI-2138 Multiple Ascending Dose: Preliminary Data Summary

Safety

- ATI-2138 was generally well tolerated at all doses tested in the trial.
- No serious adverse events were reported.
- The most common adverse events in subjects treated with ATI-2138, and the only events occurring in more than 1 subject, were headache (2 subjects on 5 mg BID, 1 on 40 mg BID, all mild, resolved) and diarrhea (2 subjects on 5 mg BID- both single episodes, both mild).

Pharmacokinetics

- ATI-2138 was rapidly absorbed and cleared from the human body.
- Multiple doses ranging from 10 to 80 mg daily over two weeks in healthy volunteers showed linear PK and dosedependent increases in exposure.
- At 30 mg daily, ATI-2138
 plasma concentration
 reached the targeted level
 established using preclinical data.

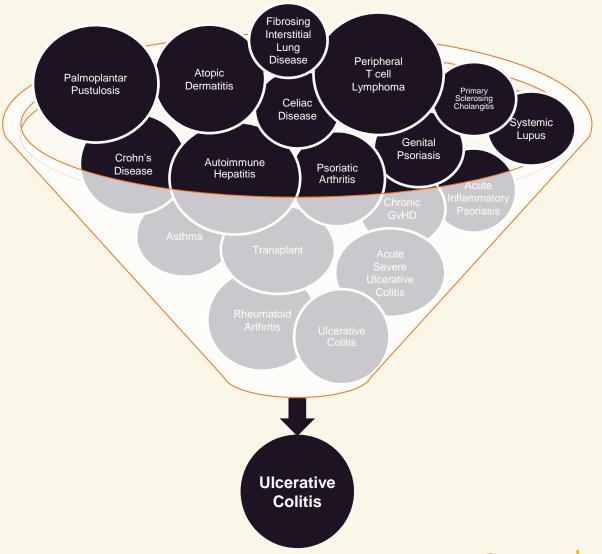
Pharmacodynamics

- Dose-dependent inhibition of both ITK and JAK3 exploratory PD biomarkers was observed.
- Near complete inhibition of the dual ITK and JAK3stimulated IFNγ protein production was observed at 15 mg BID, with minimal incremental benefit at higher doses.



Initial Proof of Concept Trial in Ulcerative Colitis is Planned

- Cyclosporin A (CsA) is approved to treat UC and the mechanism of action is potentially related to inhibition of ITK in mucosal CD4+ T cells in animal models¹
- The capacity of CsA to reduce experimental colitis may be dependent on ITK¹
- Genetic inactivation of ITK prevented experimental colitis in 3 separate IBD models¹
- ATI-2138 treatment suppressed established colitis in the mTCT model²



1. Lechner K et al. 2021. Gastroenterology;161(4):1270-1287.e19; 2. Study Report SR03048