# UNITED STATES SECURITIES AND EXCHANGE COMMISSION

Washington, D.C. 20549

#### FORM 8-K

#### CURRENT REPORT

Pursuant to Section 13 or 15(d) of The Securities Exchange Act of 1934

Date of Report (Date of earliest event reported): January 9, 2023

#### **Aclaris Therapeutics, Inc.**

(Exact name of registrant as specified in its charter)

<u>Delaware</u> (State or other jurisdiction of incorporation) 001-37581

(Commission File Number)

46-0571712 (IRS Employer Identification No.)

640 Lee Road, Suite 200 Wayne, PA 19087

(Address of principal executive offices, including zip code)

(484) 324-7933

(Registrant's telephone number, including area code)

N/A

(Former name or former address, if changed since last report)

Check the appropriate box below if the Form 8-K fillowing provisions:	ling is intended to simultaneously	satisfy the filing obligation of the registrant under any of the
☐ Written communications pursuant to Rule 425 un	nder the Securities Act (17 CFR 2	30.425)
☐ Soliciting material pursuant to Rule 14a-12 under	r the Exchange Act (17 CFR 240.	14a-12)
☐ Pre-commencement communications pursuant to	Rule 14d-2(b) under the Exchang	ge Act (17 CFR 240.14d-2(b))
☐ Pre-commencement communications pursuant to	Rule 13e-4(c) under the Exchang	ge Act (17 CFR 240.13e-4(c))
Securities registered pursuant to Section 12(b) of the	e Act:	
Title of Each Class:	Trading Symbol(s)	Name of Each Exchange on which Registered
Common Stock, \$0.00001 par value	ACRS	The Nasdaq Stock Market, LLC
indicate by check mark whether the registrant is an his chapter) or Rule 12b-2 of the Securities Exchan		efined in Rule 405 of the Securities Act of 1933 (§230.405 of is chapter).
Emerging growth company		
If an emerging growth company, indicate by check any new or revised financial accounting standards p	<u> </u>	I not to use the extended transition period for complying with of the Exchange Act. $\Box$

#### Item 7.01 Regulation FD Disclosure.

On January 11, 2023, management of Aclaris Therapeutics, Inc. (the "*Company*") will present a company overview at the 41st Annual J.P. Morgan Healthcare Conference and at one-on-one investor meetings. The presentation will include a slide presentation. A copy of this slide presentation is furnished as Exhibit 99.1 to this Current Report on Form 8-K.

In accordance with General Instruction B.2. of Form 8-K, the information in this Item 7.01 and Exhibit 99.1 hereto shall not be deemed "filed" for purposes of Section 18 of the Securities Exchange Act of 1934, as amended (the "*Exchange Act*"), or otherwise subject to the liability of that section, nor shall it be deemed incorporated by reference in any of the Company's filings under the Securities Act of 1933, as amended, or the Exchange Act, whether made before or after the date hereof, regardless of any incorporation language in such a filing, except as expressly set forth by specific reference in such a filing.

#### Item 9.01 Financial Statements and Exhibits.

#### (d) Exhibits

Exhibit Number	Exhibit Description
99.1	Company Presentation.
104	The cover page from Aclaris Therapeutics, Inc.'s Form 8-K filed on January 9, 2023, formatted in Inline XBRL.

#### SIGNATURES

Pursuant to the requirements of the Securities Exchange Act of 1934, the registrant has duly caused this report to be signed on its behalf by the undersigned hereunto duly authorized.

Date: January 9, 2023

#### ACLARIS THERAPEUTICS, INC.

By:/s/ Douglas Manion

Douglas Manion
Chief Executive Officer and President





#### Cautionary Note Regarding Forward-Looking Statements

Any statements contained in this presentation that do not describe historical facts may constitute forward-looking statements as that term is defined in the Private Securities Litigation Reform Act of 1995. These statements may be identified by words such as "believe," "expect," "may," "plan," "potential," "will," and similar expressions, and are based on Aclaris' current beliefs and expectations. These forward-looking statements include expectations regarding Aclaris' development of its drug candidates, including the timing of its clinical trials and regulatory submissions, and its expected cash runway. These statements involve risks and uncertainties that could cause actual results to differ materially from those reflected in such statements. Risks and uncertainties that may cause actual results to differ materially include uncertainties inherent in the conduct of clinical trials, Aclaris' reliance on third parties over which it may not always have full control, the uncertainty regarding the COVID-19 pandemic including its impact on the timing of Aclaris' regulatory and research and development activities, and other risks and uncertainties that are described in the Risk Factors section of Aclaris' Annual Report on Form 10-K for the year ended December 31, 2021 and other filings Aclaris makes with the U.S. Securities and Exchange Commission from time to time. These documents are available under the "SEC Filings" page of the "Investors" section of Aclaris' website at http://www.aclaristx.com. Any forward-looking statements speak only as of the date of this presentation and are based on information available to Aclaris as of the date of this presentation, and Aclaris assumes no obligation to, and does not intend to, update any forward-looking statements, whether as a result of new information, future events or otherwise

This presentation also contains estimates and other statistical data made by independent parties and by us relating to market size and other data about our industry. These data involve a number of assumptions and limitations, and you are cautioned not to give undue weight to such estimates. In addition, projections, assumptions and estimates of our future performance and the future performance of the markets in which we operate are necessarily subject to a high degree of uncertainty and risk

© Copyright 2023 Aclaris Therapeutics, Inc. All rights reserved (PP--US-0782 1/09

aclaris

.

#### Biotechnology Company Focused on the Kinome People + Platform + Pipeline

#### Leadership

# Scientific Discovery led by World Class Kinase Expertise

 Kinome experts skilled at developing novel kinase targeted medicines

Proven Operational and Clinical Development Leadership Team in Place

#### KINect® Platform

#### Proprietary Kinase Discovery Engine

- · Versatile discovery platform
- Fully integrated discovery and development team
- Advancing small molecule drug candidates designed to parallel or exceed efficacy of high-value biologics

# Innovative pipeline (investigational drug candidates)

#### Zunsemetinib (ATI-450) - MK2i

 Oral anti-TNFα, anti-IL17, anti-IL1, anti-IL6

#### ATI-1777 - Topical "Soft" JAK1/3i

Tissue specific therapy

#### ATI-2138 - ITK/JAK3i

 Oral dual inhibitor of T cell and cytokine receptors

#### **Development of Small Molecule Therapeutics for Immuno-inflammatory Diseases**

Note: KINect® is the registered trademark of Aclaris Therapeutics, Inc.

© Copyright 2023 Aclaris Therapeutics, Inc. All rights reserved (PP--US-0782 1/09)



# The Kinase Opportunity Unlocking the Potential of the Kinome

#### **Medically Important and Productive Target Class** Non-Oncology Oncology IRESSA OBosulif IBRANCE palbeciclib 105% OFEV (sinteducit) XELJANZ 1 RINVOQT olumiant. **♦** Opzelura Zydelig SPRÝCEL Jakafi 0 **X** Jyseleca∗ Tykerb CIBINQO O ZYKADIA SUTENT SOTYKTU. Tasigna @Tasigna

Most Members of the Kinome Remain Unexplored

\*\*THE Human Kinome\*\*

518 Members > 90% of the Human Kinome remains undrugged 5 undrugged 5

>70 Marketed Drugs<sup>1</sup>~\$48B<sup>2,3</sup>

Annual Sales of Kinase Drugs

#### **Creating New Medicines Targeting Previously Inaccessible Kinome Targets**

Note: All trademarks are the property of their respective owners.

1. GoodRx. Accessed January 4, 2023. https://www.goodx.com/kinase-inhibitors; 2. Data on file; 3. Oprea TI, et al. Unexplored opportunities in the druggable human genome. Nature Rev Drug Discov. Poster Jan. 2017; 4. Manning G, et al. Science. 2002;298(5600):1912-1934; 5. Oprea TI, et al. Nat Rev Drug Discov. 2018;17(5):317-332.

Copyright 2023 Aclaris Therapeutics, Inc. All rights reserved (PP--US-0782 1/09

aclaris

# Precision Immunology with the KINect Platform Demonstrated Success in Reversible and Covalent MOA

#### **MK2 Inhibitors**

- Zunsemetinib (ATI-450), ATI-2231: Oral anti-TNF, anti-IL17, anti-IL1, and anti-IL6
- Novel approach for a difficult to target kinase
- Broad potential in several immunoinflammatory diseases

Unique kinase complex inhibitor

# Tissue Restricted JAK Inhibitors

- ATI-1777: Skin specific (Soft) topical JAK1/3
- Oral Gut-biased JAK inhibitors
- Goal: Comparable clinical efficacy with improved safety profile

Tailoring physico-chemical and potency properties

#### **Covalent ITK Inhibitors**

ATI-2138: ITK/JAK3
 Oral T cell kinase inhibitor for autoimmune diseases

Covalent inhibition for difficult-to-target kinase

Small Molecule Therapeutics Targeting Multi-billion Dollar Immunology and Inflammation Markets

aclaris

5

## Drug Development Pipeline

Drug Candidate / Program	Target	Route of Administration	Indication	Development Phase	Topline Data Expected			
Immuno-Inflammatory Diseases								
Zunsemetinib (ATI-450)	MK2 inhibitor	Oral	Rheumatoid arthritis (moderate to severe)	Phase 2b	H2 2023			
			Hidradenitis suppurativa (moderate to severe)	Phase 2a	Mid H1 2023			
			Psoriatic arthritis (moderate to severe)	Phase 2a	YE 2023			
ATI-1777	"Soft" JAK 1/3 inhibitor	Topical	Atopic dermatitis (moderate to severe)	Phase 2b	Mid 2023			
ATI-2138	ITK/JAK3 inhibitor	Oral	T cell-mediated autoimmune diseases	Phase 1 Multiple Ascending Dose	H2 2023			
Gut-Biased Program	JAK inhibitor	Oral	Inflammatory bowel disease	Discovery				
Oncology								
ATI-2231	MK2 inhibitor	Oral	Metastatic breast cancer	Preclinical				
			Pancreatic cancer					

Copyright 2023 Aclaris Therapeutics, Inc. All rights reserved (PP--US-0782 1/09)



# Zunsemetinib (ATI-450): MK2 Inhibitor (Investigational Drug Candidate)



Copyright 2023 Aclaris Therapeutics. Inc. All rights reserved (PP--US-0782 1/09)

### Evolution in Understanding of a Well-Known Path

#### The Path From p38α to MK2

 $p38\alpha$  was initially targeted for suppressing TNF  $\!\alpha$  and other pro-inflammatory cytokines



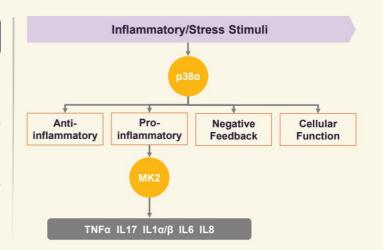
Global p38α inhibitors have exhibited toxicity and/or lack of sustained efficacy "tachyphylaxis" in RA and IBD



p38α phosphorylates over 60 substrates — yet MK2 drives the pro-inflammatory node of this pathway



MK2 has been a high priority therapeutic target since 1999 but has proven very difficult to drug



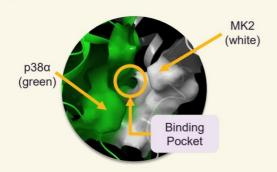
Note: Wang C, et al. J Exp Med. 2018;215(5):1315-1325; Cheung P, et al. EMBO J. 2003;22(21):5793-5805; Muniyappa H, et al. Cell Signal. 2008;20(4):675-683;. Ma W, et al. J Biol Chem. 2001;276(17):13664-13674.

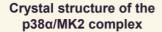
© Copyright 2023 Aclaris Therapeutics, Inc. All rights reserved (PP--US-0782 1/09

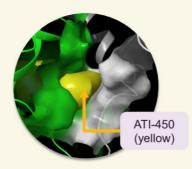


-

### Novel Mechanism: Locking MK2 in an Inactive State







Zunsemetinib (yellow) docked in the pocket

- In the nucleus, inactive MK2 and p38α dock in a high affinity complex that generates a binding pocket formed by juxtaposed walls of both proteins
- Zunsemetinib binds to both walls of the pocket, stabilizing the complex and preventing MK2 activation

#### Zunsemetinib locks MK2 in a catalytically inactive state – a unique MOA

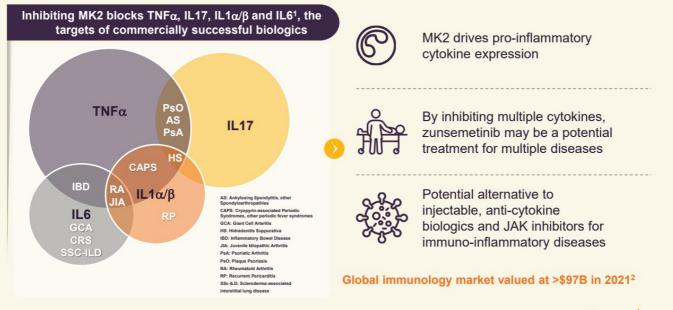
Note: Wang C, et al. J Exp Med. 2018;215(5):1315-1325.

© Copyright 2023 Aclaris Therapeutics, Inc. All rights reserved (PP--US-0782 1/09)



.

# Zunsemetinib: Investigational Small Molecule, Oral MK2 Inhibitor Designed to Block the Targets of Broadly-Used Biologics



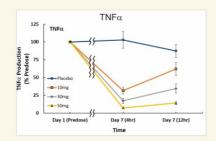
1. Data on file; 2. Fortune Business Insights. Accessed January 4, 2023. https://www.fortunebusinessinsights.com/industry-reports/immunology-market-10065


© Copyright 2021 Aclaris Therapeutics, Inc. All rights reserved (PP--US-0770 8/22)





## Zunsemetinib Demonstrated Strong Inhibition Across Key Cytokines


# Zunsemetinib dosed orally BID for 7 days in healthy subjects at doses of 10, 30 or 50 mg in Phase 1








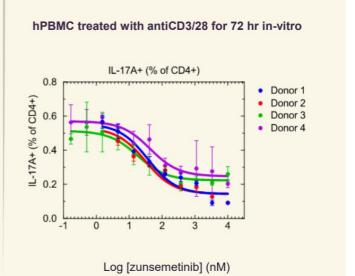






Note: Data on file







# Zunsemetinib Phase 2a Trial in Rheumatoid Arthritis Summary of Clinical Data

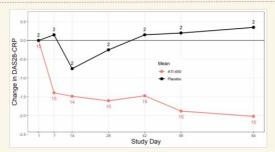
Potent and Durable Clinical Efficacy with 50mg Main Objectives of POC Study were addressed


Potent and durable clinical efficacy with 50mg BID:

Zunsemetinib was generally well tolerated

- DAS-28-CRP reduction persisted
- ACR effect comparable to other mechanisms
- hsCRP reduction maintained

Summary of Efficacy Endpoints

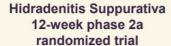




12

aclaris

### On-Going Phase 2 Studies: Zunsemetinib



Trial size: 95 subjects

Dose arms: Randomized 1:1 to Zunsemetinib 50 mg BID and placebo

> Entry criteria: Moderate-severe HS

Expected Topline Data: Mid-1H 2023

#### Rheumatoid Arthritis 12-week phase 2b randomized trial

Trial size: 240 subjects

Dose arms: Randomized 1:1:1 to Zunsemetinib 50 mg BID, 20 mg BID and placebo

Entry criteria: Moderate-severe RA on methotrexate

Expected Topline Data: 2H 2023

#### Psoriatic Arthritis 12-week phase 2a randomized trial

Trial size: 70 subjects

Dose arms: Randomized 1:1 to Zunsemetinib 50 mg BID and placebo

Entry criteria: Moderate-severe
PsA unresponsive to ≥ 1 nonbiologic DMARD

Expected Topline Data: YE 2023



# ATI-1777 (Topical "Soft" JAK Inhibitor) (Investigational Drug Candidate)



Copyright 2023 Aclaris Therapeutics, Inc. All rights reserved (PP--US-0782 1/09)

#### Aiming to Develop an Effective and Safe Therapy for Atopic Dermatitis

# Atopic dermatitis (AD) is a chronic, pruritic inflammatory skin condition<sup>1</sup>

- The U.S. prevalence of AD is reported to be 11.3–12.7% in children and 6.9–7.6% in adults<sup>2</sup>
- Market projected to be \$8-12 billion at peak (moderate to severe AD)<sup>3</sup>
- Systemic and topical JAK inhibition has demonstrated promising results in AD clinical trials<sup>4</sup>

#### Goal

- Comparable efficacy to other topical JAKs but a "soft" drug to minimize the potential for systemic toxicities
- JAK1/3 selective to minimize JAK2 mediated hematopoietic effects
- Patients with moderate to severe AD
- Deliver in a patientfriendly formulation

#### ATI-1777

(investigational compound)

- First-in-human Phase 2a trial in subjects with moderate to severe AD completed
- 4-week trial in subjects with moderate to severe AD completed with primary endpoint of % change from baseline in mEASI
- Phase 2b dose ranging study underway

Copyright 2023 Aclaris Therapeutics, Inc. All rights reserved (PP--US-0782 1/09

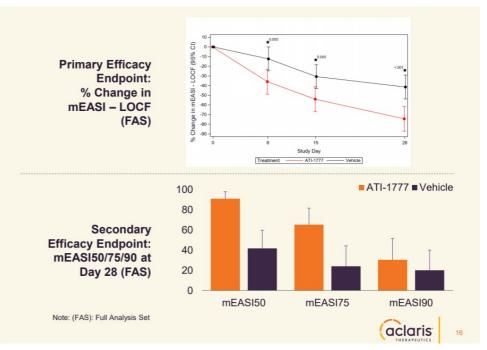


<sup>1.</sup> Medscape. Accessed January 7, 2023. <a href="https://emedicine.medscape.com/article/1049085-overview">https://emedicine.medscape.com/article/1049085-overview</a>. 2. Silverberg J. Dermatol Clin. 2017;Jul;35(3):283-289; 3. Auster M, et al. Something Big Is Getting Bigger [research note]. Credit Suisse Equity Research; 2019; 4. Shreberk-Hassidim R, et al. J Am Acad Dermatol. 2017;Apr;76(4):745-753.

## Positive Data Demonstrated in ATI-1777 Phase 2 Study in Atopic Dermatitis

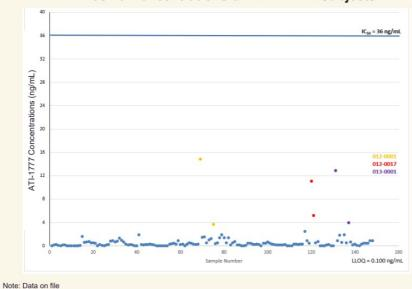
#### Phase 2a Trial Highlights

- ATI-1777 achieved statistically significant result in the primary efficacy endpoint at week 4
- Positive trends were observed in secondary endpoints including improvement of itch, percent of mEASI-50 responders, IGA responder analysis and reduction in BSA impacted by disease
- ATI-1777 was generally well tolerated



## Low Plasma Levels of ATI-1777 Following Topical Application

#### PK Plasma Concentrations of ATI-1777 in Subjects



- All concentrations <  $\frac{1}{2}$  IC<sub>50</sub> (IC<sub>50</sub> = 36 ng/mL for JAK1/3)
- >86% of samples tested following ATI-1777 administration exhibited blood levels below the detectable level
- Average concentration in subjects receiving ATI-1777 solution was never >5% the IC<sub>50</sub>
- Only 3 subjects (6 out of 148 total samples) with concentrations > 1/10<sup>th</sup> the IC<sub>50</sub>



17

#### ATI-1777 Status



#### **Positive Proof of Concept First in Human Study**

- Moderate to Severe Atopic Dermatitis
  - ✓ Traditionally the domain of systemic therapy
- · Rapid and continuing improvement over 4 weeks
- · PK supports lack of systemic drug penetration
- · Generally, well tolerated



#### Potential Positioning in Moderate to Severe Atopic Dermatitis

- Monotherapy
- Combination therapy with biologics to potentially drive improved efficacy<sup>1</sup>



Licensing Agreement with Pediatrix Therapeutics for Greater China



Phase 2b Data Upcoming in Atopic Dermatitis (Expected Mid-Year 2023)

1. Reich, Teixeira, Bruin-Weller, Bieber, Lancet 397, Issue 10290, P2169-2181, June 5, 2021 Note: Data on file



18

# ATI-2138 (ITK/JAK3 Inhibitor) (Investigational Drug Candidate)



Copyright 2023 Aclaris Therapeutics, Inc. All rights reserved (PP--US-0782 1/09)

# ATI-2138: Covalent ITK/JAK3 Inhibitor with Potential for Ulcerative Colitis and other T Cell-Mediated Diseases

#### **Background**



- ATI-2138 covalently blocks ITK/JAK3<sup>1</sup>
  - ✓ Potential for synergistic efficacy
    - ITK required for T cell receptor (TCR) signaling
    - JAK3 required for IL2Rγ common cytokines (IL-2/4/7/9/15/21)
- · JAK3 is the only JAK that is inhibited
- · Tissue restricted expression could enhance safety
- ATI-2138 is selective for T cell signaling<sup>2,3</sup>
- ATI-2138 has the potential to treat T cell-mediated autoimmune diseases<sup>4,5</sup>

#### **Status**



- Phase 1 Single Ascending Dose Study successfully completed
- New IND submitted to Division of Gastroenterology in October 2022
- · Phase 1 Multiple Ascending Dose Study initiated
- Phase 2a Proof of Concept study in Ulcerative Colitis under development

1. Data on file; 2. Graham RM. Cleve Clin J Med. 1994;61(4):308-313; 3. Siliciano JD, et al. Proc Natl Acad Sci U S A. 1992;89(23):11194-11198; 4. Robinson MF, et al. [published online ahead of print, 2020 May 18]. Arthritis Rheumatol. 2020; 5. Russell SM, et al. Science. 1995;270(5237):797-800

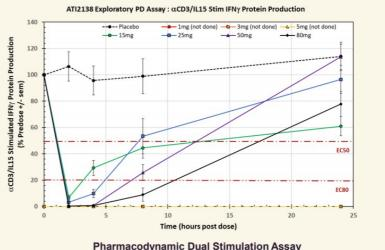


## Simultaneous Stimulation of the ITK and JAK3 Pathways was Dose-Dependently Inhibited by ATI-2138

#### **Phase 1 SAD Trial Highlights**

- Safety Profile
  - ✓ ATI-2138 was generally well tolerated at all doses tested in the trial up to 80mg single dose
- PK
  - ✓ The PK data demonstrated dosedependent exposure
  - ✓ Terminal half-life ranged from 1.5 - 2.5 hours
- - ✓ Dose-dependent inhibition of both ITK and JAK3 exploratory PD biomarkers was observed

#### Assesses modulation of both ITK and JAK3 via αCD3/IL-15induced IFNy protein production



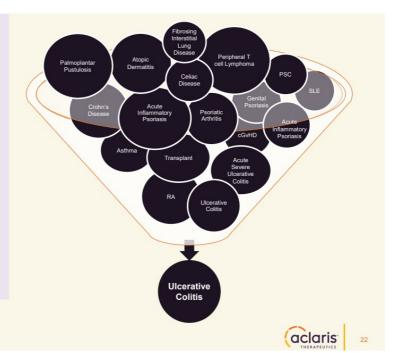
Pharmacodynamic Dual Stimulation Assay



## Wide Array of Disease Targets for ATI-2138

# Ulcerative Colitis Selected as First Indication for Proof of Concept

- Genetic linkage of the ITK locus to a murine model of disease<sup>1</sup>
- Elevated expression of ITK in colonic mucosa of UC patients<sup>1</sup>
- Similar T cell signaling of pathway of cyclosplorine, a successful treatment for US that bears significant toxicity risks
- Continued need for new treatment approaches in UC, with increasing incidence and prevalence expected in the future<sup>2</sup>



1. Gastroenterology 2021; 161:1270-87; 2. Lancet GI&Hep, 2020. 5(1)17-30.

# Corporate Highlights



Copyright 2023 Adaris Therapeutics, Inc. All rights reserved (PP--US-0782 1/09)

## **Empowering Patients Through Kinome Innovation**



### Executive

Proven track record of R&D, business development and scientific leadership in immuno-inflammatory diseases



Intellectua Property

Global IP estate



#### KINect Technology Platform

Proprietary discovery engine enables targeted design of novel drug candidates



#### Pipeline

Multiple therapeutic programs ranging from discovery to clinical development



#### 🎨 Financial Strength

Ended Q3 2022 with \$248M of cash, cash equivalents and marketable securities and cash runway expected through end of 2025



#### Commitment to Patients

Focus on addressing the needs of patients with immuno-inflammatory diseases who lack satisfactory treatment options



2

## **Experienced Leadership Team**



Douglas Manion Chief Executive Officer

Over 25 years Pharmaceutical Industry Experience

Former EVP of R&D at Arena Pharmaceuticals

Former CEO of Kleo Pharmaceuticals

Former R&D leadership roles at BMS, GSK and DuPont Pharmaceuticals



Joseph Monahan Chief Scientific Officer

Over 35 years pharmaceutical research experience

Lead Founder and Former CSO of Confluence Life Sciences

Former Pfizer Leader of Global Kinase Team

> 100 publications and patents (>30 total on kinases)



Matthew Rothman General Counsel

Over a decade of legal leadership experience

Former corporate and securities group associate at Dechert LLP



Gail Cawkwell Chief Medical Officer

Pediatric rheumatologist and epidemiologist with over 20 years of pharmaceutical development and medical affairs experience

Former SVP of Medical Affairs and Safety at Intercept Pharmaceuticals

Former leadership roles at Pfizer and other pharmaceutical companies



Kevin Balthaser Chief Financial Officer

Over 13 years of financial leadership including 10 years in the pharmaceutical industry

Former accounting and finance roles at Lannett Company, Inc. and Pricewaterhouse Coopers, LLP.

> Certified Public Accountant



James Loerop Chief Business

Over 30 years of large pharma and biotech business development experience

Former EVP of BD and Strategic Planning at Anika Therapeutics

Former Business Development leadership roles at Alexion, GSK and Stifel Laboratories

aclaris

## **Drug Development Pipeline**

Drug Candidate / Program	Target	Route of Administration	Indication	Partner	Development Phase		
Immuno-Inflammatory Diseases							
Zunsemetinib (ATI-450)	MK2 inhibitor	Oral	Rheumatoid arthritis (moderate to severe)		Phase 2b		
			Hidradenitis suppurativa (moderate to severe)		Phase 2a		
			Psoriatic arthritis (moderate to severe)		Phase 2a		
ATI-1777	"Soft" JAK 1/3 inhibitor	Topical	Atopic dermatitis (moderate to severe)	Pedatrix III	Phase 2b		
ATI-2138	ITK/JAK3 inhibitor	Oral	T cell-mediated autoimmune diseases		Phase 1		
Gut-Biased Program	JAK inhibitor	Oral	Inflammatory bowel disease		Discovery		
Oncology							
ATI-2231	MK2 inhibitor	Oral	Metastatic breast cancer		Preclinical		
			Pancreatic cancer		1 Technical		

Note 1: In November 2022, Aclaris Therapeutics and Pediatrix Therapeutics Announced a License Agreement for ATI-1777 in Greater China 2: All trademarks are the property of their respective owners.

© Copyright 2023 Aclaris Therapeutics, Inc. All rights reserved (PP-US-0782 1/09)



