# UNITED STATES SECURITIES AND EXCHANGE COMMISSION

Washington, DC 20549

#### FORM 8-K

CURRENT REPORT
Pursuant to Section 13 or 15(d) of
The Securities Exchange Act of 1934

Date of Report (Date of earliest event reported): April 4, 2019

#### Aclaris Therapeutics, Inc.

(Exact name of registrant as specified in its charter)

<u>Delaware</u>

(State or other jurisdiction of incorporation)

<u>001-37581</u>

(Commission File Number)

46-0571712

(IRS Employer Identification No.)

640 Lee Road, Suite 200 Wayne, PA 19087

(Address of principal executive offices, including zip code)

(484) 324-7933

(Registrant's telephone number, including area code)

N/A

(Former name or former address, if changed since last report)

Check the appropriate box below if the Form 8-K filing is intended to simultaneously satisfy the filing obligation of the registrant under any of the following provisions:
[ ] Written communications pursuant to Rule 425 under the Securities Act (17 CFR 230.425)
[ ] Soliciting material pursuant to Rule 14a-12 under the Exchange Act (17 CFR 240.14a-12)
[ ] Pre-commencement communications pursuant to Rule 14d-2(b) under the Exchange Act (17 CFR 240.14d-2(b))
[ ] Pre-commencement communications pursuant to Rule 13e-4(c) under the Exchange Act (17 CFR 240.13e-4(c))

Indicate by check mark whether the registrant is an emerging growth Company as defined in Rule 405 of the Securities Act of 1933 (§230.405 of this chapter) or Rule 12b-2 of the Securities Exchange Act of 1934 (§240.12b-2 of this chapter).

Emerging growth company ☑

If an emerging growth company, indicate by check mark if the registrant has elected not to use the extended transition period for complying with any new or revised financial accounting standards provided pursuant to Section 13(a) of the Exchange Act.  $\Box$ 

#### Item 7.01 Regulation FD Disclosure.

On April 4, 2019, management of Aclaris Therapeutics, Inc. (the "*Company*") will host investor meetings during the William Blair & Company 3rd Annual Late-Stage Therapeutics Conference in New York, New York. The investor meetings will include a slide presentation. A copy of this slide presentation is furnished as Exhibit 99.1 to this Current Report on Form 8-K.

In accordance with General Instruction B.2. of Form 8-K, the information in this Item 7.01 and Exhibit 99.1 hereto, shall not be deemed "filed" for purposes of Section 18 of the Securities Exchange Act of 1934, as amended (the "*Exchange Act*"), or otherwise subject to the liability of that section, nor shall it be deemed incorporated by reference in any of the Company's filings under the Securities Act of 1933, as amended, or the Exchange Act, whether made before or after the date hereof, regardless of any incorporation language in such a filing, except as expressly set forth by specific reference in such a filing.

#### Item 9.01 Financial Statements and Exhibits.

#### (d) Exhibits

Exhibit		
Number	Exhibit Description	
99.1	Company Presentation.	

#### SIGNATURES

Pursuant to the requirements of the Securities Exchange Act of 1934, the registrant has duly caused this report to be signed on its behalf by the undersigned hereunto duly authorized.

#### ACLARIS THERAPEUTICS, INC.

By: /s/ Frank Ruffo
Frank Ruffo

Chief Financial Officer

Date: April 4, 2019





## Cautionary Note Regarding Forward-Looking Statements

Any statements contained in this presentation that do not describe historical facts may constitute forward-looking statements as that term is defined in the Private Securities Litigation Reform Act of 1995. These statements may be identified by words such as "believe", "expect", "may", "plan," "potential," "will," and similar expressions, and are based on Aclaris' current beliefs and expectations. These forward-looking statements include expectations regarding Aclaris' development of its drug candidates, including the timing for initiation and completion of clinical trials, the availability of data from these trials and the timing of its regulatory submissions related to these trials, and the growth opportunity for ESKATA and RHOFADE. These statements involve risks and uncertainties that could cause actual results to differ materially from those reflected in such statements. Risks and uncertainties that may cause actual results to differ materially include uncertainties inherent in the conduct of clinical trials, Aclaris' reliance on third parties over which it may not always have full control, and other risks and uncertainties that are described in the Risk Factors section of Aclaris' Annual Report on Form 10-K for the year ended December 31, 2018, and other filings Aclaris makes with the U.S. Securities and Exchange Commission from time to time. These documents are available under the "SEC filings" section of the Investors page of Aclaris' website at http://www.aclaristx.com. Any forward-looking statements speak only as of the date of this presentation and are based on information available to Aclaris as of the date of this presentation, and Aclaris assumes no obligation to, and does not intend to, update any forward-looking statements, whether as a result of new information, future events or otherwise

This presentation also contains estimates and other statistical data made by independent parties and by us relating to market size and other data about our industry. This data involves a number of assumptions and limitations, and you are cautioned not to give undue weight to such estimates. In addition, projections, assumptions and estimates of our future performance and the future performance of the markets in which we operate are necessarily subject to a high degree of uncertainty and risk.





# Corporate Strategy: Building a Fully-Integrated Biopharmaceutical Company



#### **LEADERSHIP**

- Physician-founded
- Key leadership with track record of executing across multiple development and commercial stage companies
- Kinome experts chemists and biologists; combined 300+ years of drug discovery experience

Leverage core expertise in drug development and kinase inhibition to develop small molecule therapeutics



12 ACTIVE



2 FDA-APPROVED MEDICINES







# **Pipeline**

Program	Indication(s)	Preclinical	Phase 1	Phase 2	Phase
A-101(45%) Topical	Common Warts				
	Alopecia Areata				
ATI-502 JAK1/JAK3	Vitiligo				
Inhibitor Topical	Androgenetic Alopecia				
	Atopic Dermatitis				
ATI-501 JAK1/JAK3 Inhibitor Oral	Alopecia Areata				
ATI-450 MK2 Pathway Inhibitor Oral	RA, Psoriasis, Hidradenitis Suppurativa, CAPS, Pyoderma Gangrenosum, Other				
ATI-1777 JAK1/JAK3 Inhibitor Soft Topical	Atopic dermatitis, Vitiligo, Alopecia Areata				
ITK/JAK3 Inhibitor Soft Topical	Psoriasis, Inflammatory Dermatoses				
ITK/JAK3 Inhibitor Oral	Psoriasis, Inflammatory Dermatoses				
ITK/JAK3 Inhibitor Oral, gut-restricted	Ulcerative colitis / Crohn's Disease				
MK2 Pathway Inhibitor Oral	Oncology				
RA = rheumatoid arthritis, CAPS = cryopyrin-associated periodic syndromes  Copyright 2019 Aclaris Therapeutics, Inc. All rights reserved					aris.



## Conditions with Significant Treatment Gaps

#### **SEBORRHEIC KERATOSIS** (SK)

#### 83+MM people in U.S.\*1

ESKATA® (hydrogen peroxide) topical solution, 40% (w/w), first FDA-approved topical treatment for raised SKs in adults



#### **ALOPECIA AREATA (AA)**

#### 5-7MM people in U.S.

have or will develop AA<sup>2,7</sup>
Currently available Rx treatment options often used off-label and have significant limitations<sup>7</sup>



#### VERRUCA VULGARIS (COMMON WARTS)

#### 19-22MM people in U.S.2,3

Currently available treatments have modest therapeutic effect and significant limitations<sup>4</sup>



# ANDROGENETIC ALOPECIA (MALE / FEMALE PATTERN HAIR LOSS)

~50MM men / ~30MM women

in U.S. affected by AGA hair loss<sup>8</sup>



#### **VITILIGO**

# 1-2% of global population impacted<sup>5</sup>

No FDA-approved medication to repigment the skin<sup>6</sup>



#### **ROSACEA**

#### 16+MM people in U.S.9

RHOFADE® (oxymetazoline hydrochloride) cream, 1% FDA-approved for the topical treatment of persistent facial erythema (redness) associated with rosacea in adults, a symptom experienced in about 71% of patients with rosacea9



\*Includes all types of SKs 'Bickers et al. The Burden of Skin Disease, J Am Acad Dermatology. 2006;55:490-500. Data on file, Aclaris Therapeutics, Inc. 'Nguyen et al. Laser Treatment of Nongenital Verrucae A Systematic Review. JAMA Dermatology. 2016;152(9):1025-1033. Kwok et al. Topical treatments for cutaneous warts (Review). Cochrane Database of Systematic Reviews.2012. Art. No.: CD001781.

Fitzpatrick T, et al. http://www.avrf.org/facts/frequently-asked-questions.html. Last accessed March 30, 2019. Phttps://www.asdreports.com/news-217/vitiligo-therapeutics-market-expected-show-moderate-growth-up-2019. Last accessed March 30, 2019. "National Alopecia Areata Foundation. https://www.nasf.org/alopecia-areata. Last accessed March 30, 2019. "National Institute of Health Androgenetic Alopecia. https://ghr.nlm.nih.gov/condition/androgenetic-alopecia#statistics. Last accessed March 30, 2019. "National Rosacea Society, https://www.rosacea.org/rosacea-review/2010/summer/new-survey-uncovers-wide-range-of-potential-signs-and-symptoms. Last accessed on March 30, 2019.

aclaris.

# **COMMERCIAL PORTFOLIO**

RHOFADE® (oxymetazoline HCI) cream, 1% ESKATA® (hydrogen peroxide) topical solution, 40% (w/w)



## **RHOFADE Cream**



- National Rosacea Society estimates more than 16 million Americans are affected by rosacea<sup>1</sup>
- Persistent facial redness is the most common sign or symptom of rosacea, experienced in about 71% of rosacea patients according to a survey conducted by this same Society<sup>1</sup>
- RHOFADE Growth Opportunity:
  - · Increase prescribing by current RHOFADE prescribers
  - Recapture lost share from HCPs who decreased their prescribing in 2018
  - Capitalize on untapped potential within rosacea-treating HCPs who are not yet prescribing a medication to treat PFE

INDICATION RHOFADE cream is indicated for the topical treatment of persistent facial erythema associated with resecea in adults.

IMPORTANT SAFETY INFORMATION AND WARNINGS

WARNINGS AND PRECAUTIONS

Potential Impacts on Cardiovascular Disease

Alpha-adrenengic agonista may impact blood pressure. RHOFADE cream should be used with custon in patients with severe or unstable or uncontrolled cardiovascular disease, orthodates hypotension, and uncontrolled hyperatrosion or hypotension. Advise patients with cardiovascular disease, orthodates hypotension, and/or uncontrolled hyperatrosion/hypotension to seek immediate medical care (fribin condition worsens.

<sup>1</sup>National Rosacea Society, <a href="https://www.rosacea.org/rosacea-review/2010/summer/new-survey-uncovers-wide-range-of-potential-signs-and-symploms">https://www.rosacea.org/rosacea-review/2010/summer/new-survey-uncovers-wide-range-of-potential-signs-and-symploms</a>, Last accessed March 30, 2019.

© Copyright 2019 Aclaris Therapeutics, Inc. All rights reserved



# 83+MM People in the US with SK\*1

18+MM visits to Derm for SK<sup>2</sup>

8+MM SK treatments<sup>2</sup>

# Reasons for Not Removing SKs Include<sup>3</sup>:

- · High risk of scarring
- High risk of hypopigmentation
- Want to avoid cutting, freezing or burning



- Moved to second position in the detail schedule
- Sales team focused on top 10 ESKATA accounts based on productivity in each territory, with the objective of increasing utilization
- Received recent European approvals for ESKATA / ESKERIELE and in active discussions with potential commercial partners

\*Includes all types of SKs \*Bickers et al. The Burden of Skin Disease. *J Am Acad Dermatology*. 2006;55:490-500. <sup>2</sup>Data on File. Aclaris Therapeutics, Inc. Burke Screener of 594 dermatologists. 2014. <sup>3</sup>Data on File. Aclaris Therapeutics, Inc. In-Office SK Treatment Study. Final Report. 2016. © Copyright 2019 Aclaris Therapeutics, Inc. All rights reserved



A-101 (hydrogen peroxide) 45% Topical Solution Phase 3 Candidate For Common Warts





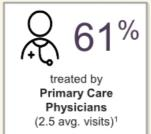
# Common Warts - Patient/Physician Surveys



Warts in the US

 $19 - 22 \,\mathrm{M}^{1.2}$ 







- 50% of all patient visits for warts are for common warts<sup>3</sup>
- 3x more patient visits than genital warts<sup>3</sup>
- 50% of patients report moderate to extreme discomfort<sup>4</sup>
- 39% of patients say warts impact social/leisure activities<sup>4</sup>
- Unmet Needs<sup>1</sup>:
  - Would prefer pain-free treatments which work faster and do not have unwanted side effects

Data on file, Aclaris Therapeutics, Inc.

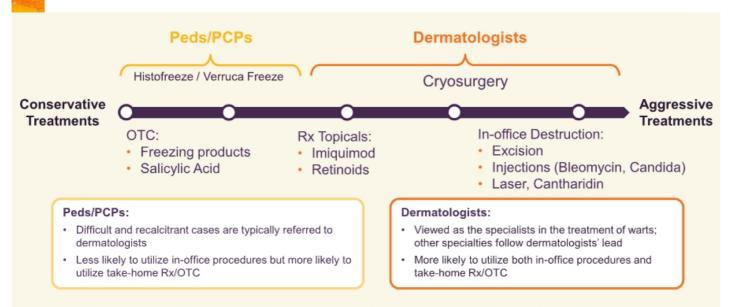
\*\*Pliquyen et al. Laser Treatment of Nongenital Verrucae A Systematic Review. *JAMA Dermatology*. 2016;152(9):1025-1033.

\*\*IMS National Disease and Therapeutic Index 2016.

Lipke M., An Armamentarium of Wart Treatments, Clinical Medicine & Research, 4:4, 2006; 273–293.



# Common Warts: Treatment Paradigm



- Patient burden comes from the duration of treatment, time commitment, pain and discomfort, as well as the cost of treatments
- Opportunity to position A-101 45% as Rx treatment with convenience of home use

Source: Burke Market Research, January 2016

© Copyright 2019 Aclaris Therapeutics, Inc. All rights reserved



# Summary of WART-203 Phase 2 Trial Results

Trial	Trial Design	Trial Outcome
WART–203 (N=159)	<ul> <li>A randomized, double-blind, vehicle-controlled, parallel-group study of investigational drug A-101 45% topical solution in subjects with 1-6 common warts</li> <li>Self-treated twice weekly for a total of 16 treatments</li> </ul>	<ul> <li>Efficacy: Statistically significant results on all primary and secondary endpoints</li> <li>Favorable safety profile</li> </ul>

#### **Primary Endpoint:**

 Mean change from baseline in the Physician's Wart Assessment (PWA)™ score on target wart at day 56 (visit 10) using an analysis of covariance.

#### Secondary Endpoints:

- The proportion of subjects whose target wart is judged to be clear (PWA=0) at day 56.
- The proportion of subjects with all treated wart(s) clear, stratified by baseline number of warts at day 56.
- The percentage of all treated warts that were clear at day 56.

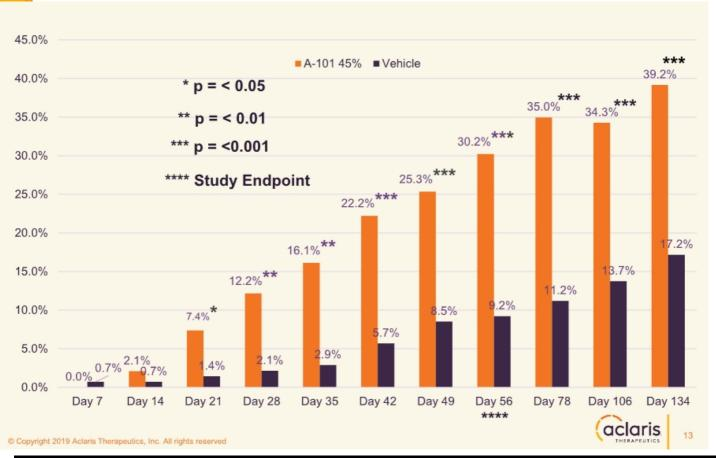
#### **Current Status**

Phase 3 Data expected 2H19.



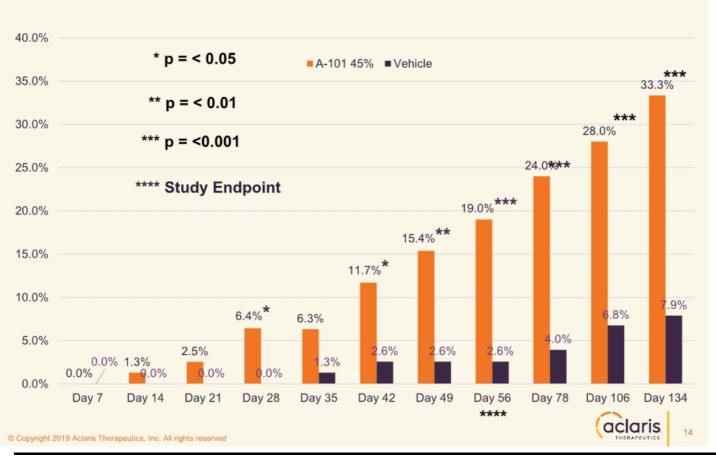


# WART-203: The Percentage of All Treated Warts that are Clear on the PWA for Each Post-baseline Visit (N=159)





# WART-203: Proportion of Subjects with all treated Wart(s) (1-6) Clear, Stratified by Baseline Number of Warts, at each Post-Baseline Visit (N=159)



# Inflammation and Immunology Platform

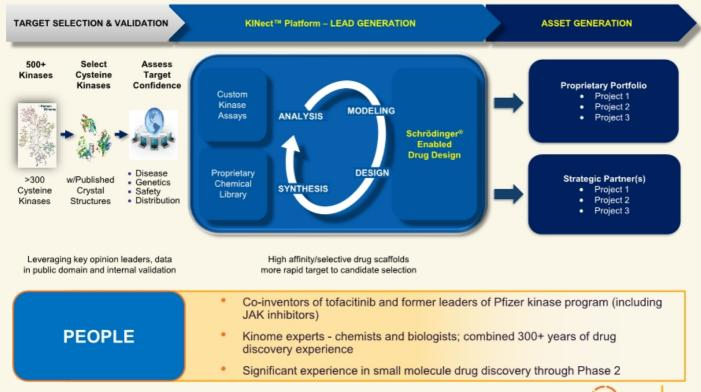


Aclaris Therapeutics, Inc. All rights reserved



© Copyright 2019 Aclaris Therapeutics, Inc. All rights reserved

# KINect™ Platform – Developing Better Kinase Drug Candidates Rapidly & Efficiently



aclaris.



## The Kinase Opportunity: Rational Targeted Drug Discovery

#### Creating New Medicines Targeting Previously Inaccessible Parts of the Kinome

#### KINect™ Technology Platform

# Proprietary chemical library and integrated capabilities for interrogating the Kinome

- Solves challenges encountered in the class
  - Selectivity
  - Biochemical efficiency
- Validity of targeting kinases is commercially established
- Plethora of validated kinase targets are inadequately drugged
- KINect™ platform allows rational targeting of validated kinase targets

# Kinase Drugs Represented \$240B in Aggregate Global Sales from 2011-2015<sup>1</sup>



## 500 member class, representing 2% of the human genome

¹ https://www.nature.com/nrd/posters/druggablegenome/nrd\_druggablegenome.pdf. Last Accessed March 30, 2019 © Copyright 2019 Aclaris Therapeutics, Inc. All rights reserved



# Investigational Selective JAK 1/3 Inhibitors



ATI-501 (oral) and ATI-502 (topical) – Selective JAK 1/3 inhibitor

# Additional topical JAK inhibitors in development

- Known MOA and observed biological response in humans
- Promoted hair regrowth in mouse model<sup>1</sup>
- Broad IP estate Methods of use covering JAK inhibitors for the treatment of:
  - Alopecia areata
  - Androgenetic alopecia (male and female pattern hair loss)

### ATI-501 JAK1/JAK3 inhibitors

Oral treatment for alopecia totalis and alopecia universalis

## ATI-502 JAK1/JAK3 inhibitors

Topical treatment for hair loss disorders: patchy alopecia areata and androgenetic alopecia

## ATI-1777 JAK1/JAK3 inhibitors

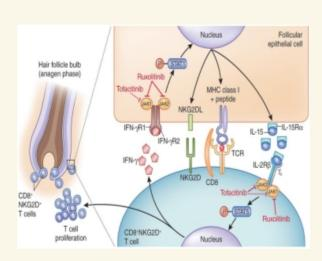
"Soft Topical" treatment for atopic dermatitis, alopecia areata, and vitiligo

<sup>1</sup> Data on File. Aclaris Therapeutics, Inc.

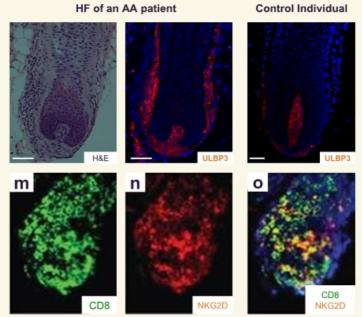
© Copyright 2019 Aclaris Therapeutics, Inc. All rights reserved



# Mechanism of JAK Inhibitors in Alopecia Areata



Divito & Kupper, Nature Medicine 20, 989-990 (2014).



Christiano Laboratory, Columbia University





# ATI-502-AUATB-201 – Topical Proof of Concept



\*Hair regrowth continues in 3 of the 5 patients who were on drug longer than 6 months © Copyright 2019 Aclaris Therapeutics, Inc. All rights reserved

(250 Days on Drug with a 47 day gap)

# Alopecia Areata - Patient/Physician Surveys



Patients with Alopecia Areata in the US

 $5-7\,{\rm M}^{12}$ 





treated by
Primary Care
Physicians
(6.7 avg. visits)<sup>1</sup>



treated by

Dermatologists
(7.1 avg. visits)

43% of pts are referrals<sup>1</sup>





<sup>1</sup>Data on file, Aclaris Therapeutics, Inc. <sup>2</sup>National Alopecia Areata Foundation. https://www.naaf.org/alopecia-areata. © Copyright 2019 Aclaris Therapeutics, Inc. All rights reserved



# Spectrum of Hair Loss











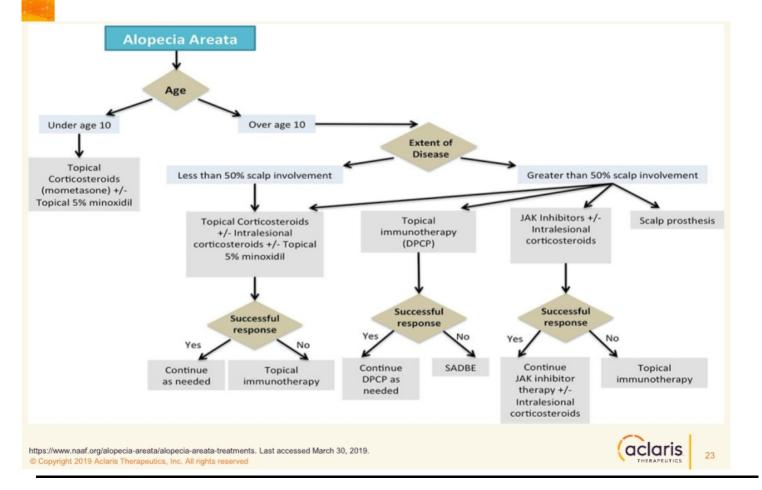
- 25-52% of patients have persistent patchy AA1
- 14-25% of patients progress to alopecia totalis or universalis1

¹MacDonald, et al. Guidelines for the Management of Alopecia Areata. Brit Caclaris.

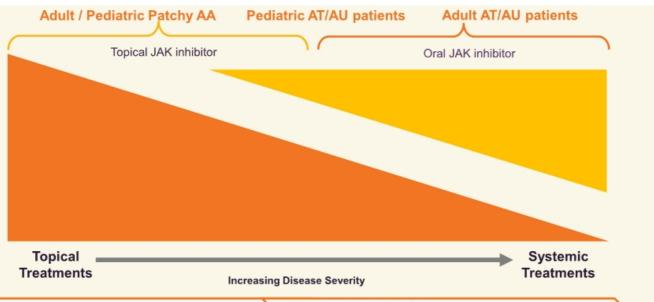
J Derm. 2003



# Current treatment paradigm



# Alopecia Areata: Potential Treatment Paradigms



#### INDUCTION:

Topical JAK inhibitor may be efficacious in patients with less severe patchy AA

Oral JAK inhibitor may be best option in patients with more severe AT/AU phenotypes

#### **MAINTENANCE:**

AT/AU patients may be able to maintain hair with topical JAK inhibitor

Concomitant topical therapy may decrease reliance on longer term oral therapy in some patients



24

© Copyright 2019 Aclaris Therapeutics, Inc. All rights reserved

# Androgenetic Alopecia (AGA)



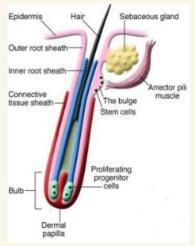


# Androgenetic Alopecia (AGA): Male/Female pattern hair loss

- AGA is a genetic disorder and the most common cause of hair loss<sup>1</sup>
- Experienced by 70% of men and 40% of women at some point in their lives<sup>1</sup>; affects ~50 million men and ~30 million women in the US<sup>2</sup>
- Affected individuals highly motivated to seek treatment<sup>1</sup>
- Potential benefits of topical JAK inhibitor in AGA:
  - ✓ New mechanism of action
  - ✓ Minimal systemic side effects
  - ✓ Non-hormonal
  - Novel option women with AGA







Cotsarelis , J Clin Invest. 2006;116(1):19-22.

¹ McElwee J., et al. Promising Therapies for Treating and/or Preventing Androgenic Alopecia. Medscape. 2012
² National Institute of Health Androgenetic Alopecia. https://ghr.nlm.nih.gov/condition/androgenetic-alopecia#statistics. Last accessed March 30, 2019.
© Cooyright 2019 Actaris Therapeutics., Inc. All rights reserved



# ATI-450 (MK2 Inhibitor)



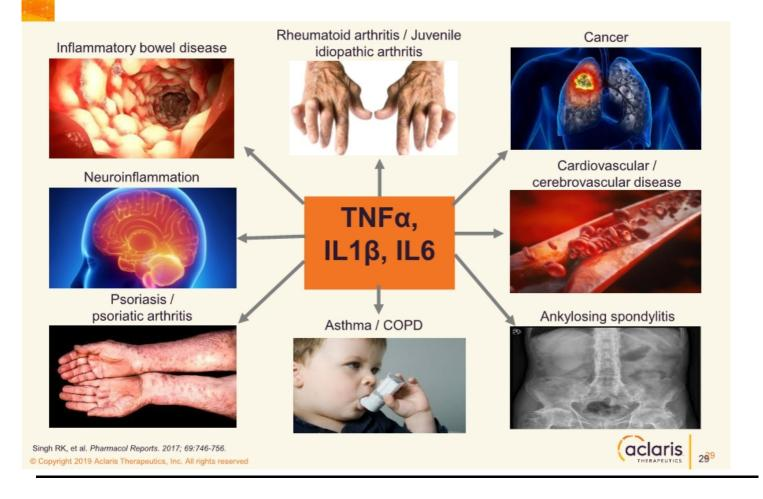
# MK2 Pathway Inhibitor (MK2 PI) ATI-450

- Pharmacologically unique MOA
- MK2 pathway inhibitors target the production and activity of key inflammatory cytokines including TNFα, IL-1α, IL-1β and IL-6
- ATI-450 inhibits the cytokine targets of established biologics:
  - Anti-TNFs: Humira<sup>®</sup>, Enbrel<sup>®</sup>, Remicade<sup>®</sup>
    - RA, psoriasis, psoriatic arthritis, IBD, ankylosing spondylitis
  - Anti-IL1s: Kineret<sup>®</sup>, Ilaris<sup>®</sup>, Arcalyst<sup>®</sup>
    - CAPS, Still's disease, SJIA, cardiovascular disease
  - Anti-IL6: Kevzara<sup>®</sup>, Actemra<sup>®</sup>
    - RA, Castleman's disease
- Aclaris is developing MK2 pathway inhibitors for chronic inflammatory disease and autoimmune disease

MK2 = mitogen-activated protein kinase-activated protein kinase 2 (MAPKAPK2)
RA = rheumatoid arthritis; IBD = inflammatory bowel disease; SJIA = systemic juvenile idiopathic arthritis

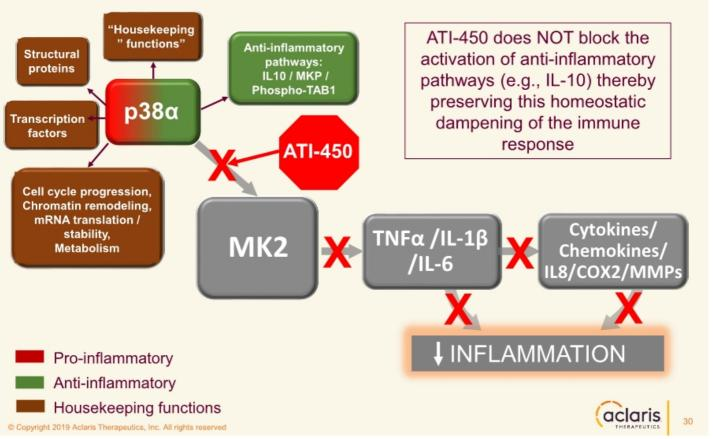


# MK2-driven cytokines are central to many diseases





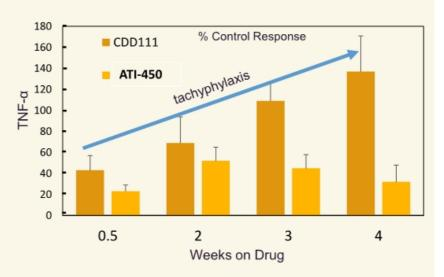
# ATI-450 Inhibits the Expression of Key Inflammatory Cytokines: TNF $\alpha$ , IL-1 $\beta$ and IL-6





## Mouse LPS-Induced TNFα Production ATI-450 demonstrated durable response (no tachyphylaxis)

- Global p38 inhibitor CDD-111 lost inhibition over time
- This investigational MK2 pathway inhibitor ATI-450 demonstrated durable responses in this model (no tachyphylaxis)

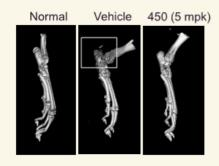


- Conventional p38 (CDD-111) and MK2PI (ATI-450) administered to mice in feed starting day 1 and continuing through day 28
- At the time point indicated, mice were LPS challenged and blood TNFα levels determined

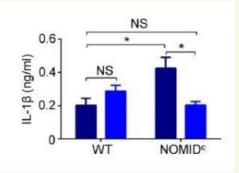


# In vivo Results of MK2 Pathway Inhibitor ATI-450

#### Joint Protection in Rat Arthritis Model<sup>1</sup>




#### Cytokine Modulation in Orphan Autoinflammatory Disease (CAPS)1



#### Blockade of Gut Inflammatory Infiltrate in Murine Adoptive Transfer Ulcerative Colitis Model<sup>3</sup>

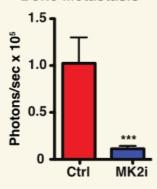






Reduction in Breast Cancer Bone Metastasis in Mice2

#### **Bone Metastasis**



Wang C, et al. J Exp Med. 2019;215(5):1315-1325.
 Murali B, et al. Cancer Res. 2019;78(19)5618-5630.
 Data on File. Aclaris Therapeutics, Inc.



© Copyright 2019 Aclaris Therapeutics, Inc. All rights reserved

# Fully Integrated Biopharmaceutical Company



Milestone	2019				2020			
milestone	Q1	Q2	Q3	Q4	Q1	Q2	Q3	Q4
A-101 45% Common Warts			•					
Phase 3 Data								
Submit NDA								
ATI-501/ATI-502 (Oral/Topical JAK Inhibito	r)							
ATI-501 - Phase 2 AT/AU Dose Range Data								
ATI-501 - AT/AU End of Phase 2 FDA mtg								
ATI-502 - Phase 2 Patchy AA Dose Range Data								
ATI-502 - Initiate Phase 3 Patchy AA Trial								
ATI-502 - Phase 2 Open Label Vitiligo Data <sup>1</sup>								
ATI-502 - Phase 2 Open Label AGA Data <sup>2</sup>								
ATI-502 - Initiate Phase 2B AGA Trial								
ATI-502 - Phase 2 Open Label Atopic Dermatitis Data								
Inflammation / Immunology								
ATI-450 (MK2 Inhibitor) - Submit IND								
ATI-450 (MK2 Inhibitor) - Initiate Phase 1/2A Trials								
ATI-450 (MK2 Inhibitor) - Phase 1/2A Data								
ATI-1777 (Soft JAK) – Submit IND								
ATI-1777 (Soft JAK) - Initiate Phase 1/2A Trials								
<sup>1</sup> VITI-201: 6-month data interim expected second quarter of 2019; 12-month data expected fourth quarter of 2019 <sup>2</sup> AGA-201: 6-month data expected second quarter of 2019; 12-month data expected fourth quarter of 2019  © Copyright 2019 Aclaris Therapeutics, Inc. All rights reserved						(aclar	<b>S</b> . 34	

